



## Review Article

Endocrinol Metab 2015;30:142-146 http://dx.doi.org/10.3803/EnM.2015.30.2.142 pISSN 2093-596X · eISSN 2093-5978

## Trends in the Diabetes Epidemic in Korea

Kyoung Hwa Ha<sup>1,2</sup>, Dae Jung Kim<sup>1,2</sup>

<sup>1</sup>Department of Endocrinology and Metabolism, <sup>2</sup>Cardiovascular and Metabolic Disease Etiology Research Center, Ajou University School of Medicine, Suwon, Korea

Diabetes mellitus is a leading cause of mortality and increased disability-adjusted life years worldwide. In Korea, the prevalence of diabetes increased from 8.6% to 11.0% in 2001 to 2013 and the prevalence of adult obesity, which is the most important risk factor of diabetes, increased from 29.2% to 31.8% during the same period. There has been a dramatic increase in the number of obese Koreans with diabetes in recent decades and the prevalence of diabetes in people aged 40 years and older also increased in 2001 to 2013. Nevertheless, the mean age at the first diagnosis of diabetes was very similar for men in 2005 and 2013, while the mean age for women decreased slightly. There is an inverse linear relationship between body mass index and age at the diagnosis of diabetes among those who are newly diagnosed. Accordingly, the prevalence of diabetes is increasingly shifting to younger individuals and those who are obese. Therefore, public efforts should focus on healthy lifestyle changes, primary prevention measures, screening for the early detection of diabetes, and long-term management.

Keywords: Age; Diabetes mellitus; Epidemiology; Korea; National survey; Obesity; Prevalence

### **INTRODUCTION**

Diabetes mellitus is a leading cause of mortality and increased disability-adjusted life years (DALYs) worldwide. In 2010, an estimated 1.3 million diabetes-related deaths occurred worldwide, which was twice as many as occurred in 1990 [1]. Furthermore, the DALYs from diabetes increased by 30% during this same period from 380 per 1,000 persons to 523 per 1,000 persons [2]. Although the mortality rate of diabetes in Korea decreased from 25.0 per 100,000 persons in 2003 to 21.5 per 100,000 persons in 2013, diabetes was still ranked as the fifth most common cause of death in 2013 [3]. In addition to its association with mortality, diabetes, and diabetes-related chronic complications such as retinopathy, neuropathy, nephropathy, cardiovascular, and cerebrovascular diseases, peripheral artery occlusive diseases, and amputations are related to significant

increases in medical costs [4].

### PREVALENCE OF DIABETES AND OBESITY

Recently, the prevalence of diabetes has increased in conjunction with the incidence of obesity. According the Korea National Health and Nutrition Examination Survey (KNHANES) studies in 2001 to 2013, the age-standardized prevalence of diabetes among adults 30 years of age and older increased from 8.6% to 11.0% and the age-standardized prevalence of adult obesity, defined as a body mass index (BMI) of 25 kg/m² or higher, increased from 29.2% to 31.8% [5,6]. During the same period, the rates of diabetes and obesity tended to increase among men, while among women the prevalence of diabetes increased but the prevalence of obesity decreased (Fig. 1).

Studies have consistently reported an association between

Received: 17 March 2015, Revised: 20 March 2015,

Accepted: 25 March 2015

Corresponding author: Dae Jung Kim

Department of Endocrinology and Metabolism, Ajou University School of Medicine, 164 World cup-ro, Yeongtong-gu, Suwon 443-380, Korea **Tel:** +82-31-219-5128, **Fax:** +82-31-219-4497, **E-mail:** djkim@ajou.ac.kr

### Copyright © 2015 Korean Endocrine Society

This is an Open Access article distributed under the terms of the Creative Commons Attribution Non-Commercial License (http://creativecommons.org/licenses/by-nc/3.0/) which permits unrestricted non-commercial use, distribution, and reproduction in any medium, provided the original work is properly cited.

A

B

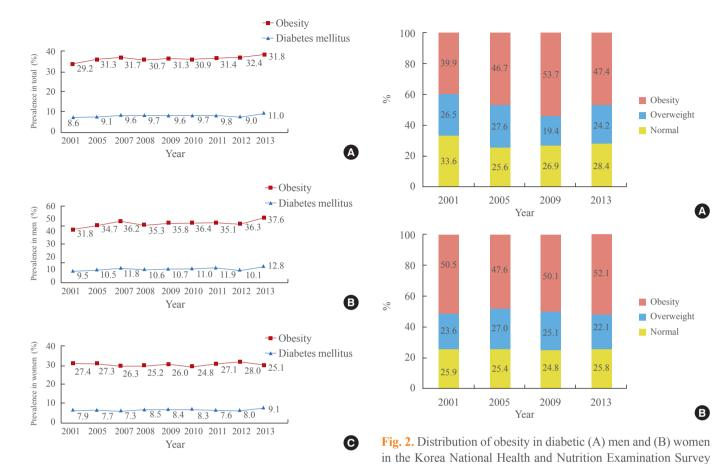


Fig. 1. (A-C) Prevalence of diabetes and obesity among Korean

adults aged  $\geq$  30 years in 2001 to 2013.

obesity and diabetes. In a large representative sample from the United States, the highest prevalence of diabetes was observed in subjects with a BMI  $\geq 40 \text{ kg/m}^2$  [7], and Menke et al. [8] found that changes in BMI over time are the greatest contributor to the increased prevalence of diabetes in this population. Eckel et al. [9] demonstrated that obesity is linked to diabetes through the increased production of adipokines and cytokines, reductions in adiponectin levels, altered ectopic fat deposition, and mitochondrial dysfunction. However, because not all obese individuals develop diabetes, the relationship between obesity and diabetes remains unclear. For example, the influence of abdominal obesity on the risk of diabetes was found to be more important than that of general obesity [10]. Given the striking parallel increases in the incidences of these two conditions, obesity is likely an important contributing factor to the manifestation of diabetes and the complications, mortality, and morbidity related to this disease [11].

In recent decades, there has been a dramatic increase in the

 $(23 \le BMI < 25 \text{ kg/m}^2)$ , and obese  $(BMI \ge 25 \text{ kg/m}^2)$ . number of obese people with diabetes in Korea. The average BMI of diabetic Korean patients increased from 21.9 kg/m<sup>2</sup> in 1989 to 1990 to 24.8 kg/m<sup>2</sup> in 2010 to 2012 [12,13]. In 2013,

71.6% of men and 74.2% of women with diabetes were obese

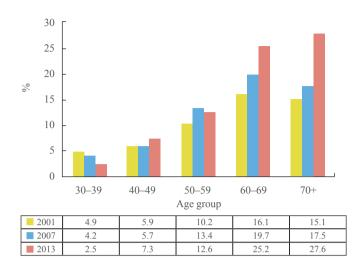
2001 to 2013. We defined obesity using the following body mass

index (BMI) categories: normal (BMI<23 kg/m<sup>2</sup>), overweight

### AGE-SPECIFIC TRENDS IN THE PREVALENCE OF DIABETES

or overweight (Fig. 2, unpublished data).

National surveys conducted between 2001 and 2013 in Korea revealed age-related increases in the prevalence of diabetes in all age groups, except for those between 30 and 39 years of age [5]. Because Korea is a rapidly aging society, this increase was particularly evident in people aged 70 years and older; the rate of diabetes in this age group was 27.6% in 2013, approximately twice as high as in 2001 (Fig. 3). However, the mean age at first diagnosis of diabetes was very similar among men in 2005 (49.3 years) and 2013 (50.6 years), while the mean



**Fig. 3.** Age-specific prevalence rates of diabetes among Koreans during 2001 to 2013.

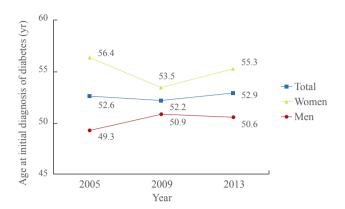
age among women decreased slightly from 56.4 to 55.3 years (Fig. 4, unpublished data). Thus, there is roughly a 5-year difference between men and women in terms of age at the first diagnosis of diabetes.

According to the Centers for Disease Control and Prevention in the United States, the mean and median ages at the first diagnosis of diabetes among American adults aged 18 years or older were 53.7 and 53.8 years in 1997 and 53.8 and 54.2 years in 2011 [14]. The median ages at diagnosis of diabetes were 53.6 years for men and 55.2 years for women in 2011 [14]. In Korea, the age at the diagnosis of diabetes is similar to that in the United States, but Korean men tend to develop diabetes about 3 years earlier than American men (unpublished data).

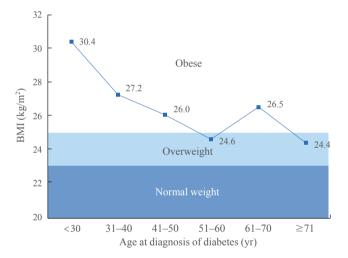
# OBESITY AND AGE AT THE DIAGNOSIS OF DIABETES

The KNHANES 2013 revealed an inverse linear relationship between BMI and age at diagnosis of diabetes among newly diagnosed subjects (Fig. 5, unpublished data). It has been reported that obesity is independently associated with early onset diabetes [15] and the European Prospective Investigation into Cancer and Nutrition-Potsdam Study found that weight gain in early adulthood (25 to 40 years) is more strongly associated with the risk and earlier onset of diabetes than weight gain after the age of 40 years [16].

A number of studies have reported that the age at onset and duration of diabetes are associated with microvascular events,



**Fig. 4.** Age at the initial diagnosis of diabetes in the Korea National Health and Nutrition Examination Survey 2005 to 2013.



**Fig. 5.** Association of body mass index (BMI) and age at diagnosis in newly diagnosed subjects with diabetes in the Korea National Health and Nutrition Examination Survey 2013.

cardiovascular disease, and all-cause mortality. For example, Banerjee et al. [17] suggested that the duration of diabetes is an important determinant of ischemic stroke risk. Zoungas et al. [18] reported that diabetes duration is independently associated with the risk of macrovascular complications such as cardiovascular death, non-fatal myocardial infarctions or non-fatal strokes, microvascular complications such as nephropathy and retinopathy, and death from any cause. Additionally, a longer duration of diabetes is associated with serious diabetes-related long-term complications in midlife [19].

Wannamethee et al. [20] demonstrated that people who developed diabetes prior to 60 years of age had a risk of coronary heart disease that was approximately twice that of persons who were diagnosed with diabetes after age 60. Because the chronic worsening of hyperglycemia is generally associat-

ed with an insulin insufficiency in individuals with a longer duration of diabetes, it is difficult to determine the underlying mechanisms. This finding may have important public health and economic implications because individuals with diabetes tend to require sustained health services and often develop early complications during the period of highest productivity.

### **CONCLUSIONS**

In conclusion, the prevalence of diabetes is increasingly shifting to younger individuals and obese people. As more people develop diabetes earlier and live longer, public efforts should focus on healthy lifestyle changes, primary prevention measures, screening for the early detection of diabetes, and longterm management. Following a diagnosis of diabetes, treatment measures should include intensive glycemic control to minimize the risk of microvascular and macrovascular complications. Because the treatment of obesity is an important intervention that can reduce the prevalence of diabetes, the management of obesity should be considered for obese people with diabetes.

#### **CONFLICTS OF INTEREST**

No potential conflict of interest relevant to this article was reported.

### **ACKNOWLEDGMENTS**

This study was supported by a grant from the Korea Health Technology R&D Project through the Korea Health Industry Development Institute (KHIDI), Ministry of Health and Welfare, Republic of Korea (grant no.: HI13C0715).

### REFERENCES

- 1. Lozano R, Naghavi M, Foreman K, Lim S, Shibuya K, Aboyans V, Abraham J, Adair T, Aggarwal R, Ahn SY. Global and regional mortality from 235 causes of death for 20 age groups in 1990 and 2010: a systematic analysis for the Global Burden of Disease Study 2010. Lancet 2012;380:2095-128.
- 2. Murray CJ, Vos T, Lozano R, Naghavi M, Flaxman AD, Michaud C, Ezzati M, Shibuya K, Salomon JA, Abdalla S. Disability-adjusted life years (DALYs) for 291 diseases and injuries in 21 regions, 1990-2010: a systematic analy-

- sis for the Global Burden of Disease Study 2010. Lancet 2012:380:2197-223.
- 3. National Statistical Office. Annual report on the vital statistics in Korea. Seoul: National Statistical Office of Korea; 2014.
- 4. Moon EJ, Jo YE, Park TC, Kim YK, Jung SH, Kim HJ, Kim DJC, Y S, Lee KW. Clinical characteristics and direct medical costs of type 2 diabetic patients. Korean Diabetes J 2008;32:358-65.
- 5. Korean Ministry of Health and Welfare. Korea Health Statistics 2012: Korea National Health and Nutrition Examination Survey. Seoul: Korean Ministry of Health and Welfare; 2014.
- 6. Kim DJ. The epidemiology of diabetes in Korea. Diabetes Metab J 2011;35:303-8.
- 7. Nguyen NT, Nguyen XM, Lane J, Wang P. Relationship between obesity and diabetes in a US adult population: findings from the National Health and Nutrition Examination Survey, 1999-2006. Obes Surg 2011;21:351-5.
- 8. Menke A, Rust KF, Fradkin J, Cheng YJ, Cowie CC. Associations between trends in race/ethnicity, aging, and body mass index with diabetes prevalence in the United States: a series of cross-sectional studies. Ann Intern Med 2014;161:328-35.
- 9. Eckel RH, Kahn SE, Ferrannini E, Goldfine AB, Nathan DM, Schwartz MW, Smith RJ, Smith SR. Obesity and type 2 diabetes: what can be unified and what needs to be individualized? J Clin Endocrinol Metab 2011;96:1654-63.
- 10. Lee YH, Bang H, Kim HC, Kim HM, Park SW, Kim DJ. A simple screening score for diabetes for the Korean population: development, validation, and comparison with other scores. Diabetes Care 2012;35:1723-30.
- 11. Scheen AJ, Paquot N. Obesity: a new paradigm for treating obesity and diabetes mellitus. Nat Rev Endocrinol 2015;11:
- 12. Jeon JY, Kim DJ, Ko SH, Kwon HS, Lim S, Choi SH, Kim CS, An JH, Kim NH, Won JC, Kim JH, Cha BY, Song KH; Taskforce Team of Diabetes Fact Sheet of the Korean Diabetes Association. Current status of glycemic control of patients with diabetes in Korea: the fifth Korea National Health and Nutrition Examination Survey. Diabetes Metab J 2014;38:197-203.
- 13. Ko KS, Oh TG, Kim CH, Park KS, Lee MK, Kim SY, Cho BY, Lee HK, Koh CS, Min HK. A clinical study on the complications of non-insulin-dependent diabetes mellitus in Korea. J Korean Diabetes Assoc 1991;15:257-62.
- 14. Centers for Disease Control and Prevention (CDC); Na-

- tional Center for Health Statistics. National Health and Nutrition Examination Survey, 2013 [Internet]. Hyattsville: Centers for Disease Control and Prevention; 2014 [updated 2014 Feb 3; cited 2015 Apr 27]. Available from: http://www.cdc.gov.
- 15. Hillier TA, Pedula KL. Characteristics of an adult population with newly diagnosed type 2 diabetes: the relation of obesity and age of onset. Diabetes Care 2001;24:1522-7.
- 16. Schienkiewitz A, Schulze MB, Hoffmann K, Kroke A, Boeing H. Body mass index history and risk of type 2 diabetes: results from the European Prospective Investigation into Cancer and Nutrition (EPIC): Potsdam Study. Am J Clin Nutr 2006;84:427-33.
- 17. Banerjee C, Moon YP, Paik MC, Rundek T, Mora-McLaughlin C, Vieira JR, Sacco RL, Elkind MS. Duration of diabetes and risk of ischemic stroke: the Northern Manhattan Study. Stroke 2012;43:1212-7.

- 18. Zoungas S, Woodward M, Li Q, Cooper ME, Hamet P, Harrap S, Heller S, Marre M, Patel A, Poulter N, Williams B, Chalmers J; ADVANCE Collaborative group. Impact of age, age at diagnosis and duration of diabetes on the risk of macrovascular and microvascular complications and death in type 2 diabetes. Diabetologia 2014;57:2465-74.
- 19. Pavkov ME, Bennett PH, Knowler WC, Krakoff J, Sievers ML, Nelson RG. Effect of youth-onset type 2 diabetes mellitus on incidence of end-stage renal disease and mortality in young and middle-aged Pima Indians. JAMA 2006;296:421-6.
- 20. Wannamethee SG, Shaper AG, Whincup PH, Lennon L, Sattar N. Impact of diabetes on cardiovascular disease risk and all-cause mortality in older men: influence of age at onset, diabetes duration, and established and novel risk factors. Arch Intern Med 2011;171:404-10.