JKMS

Original Article Cell Therapy & Organ Transplantation

Check for updates

OPEN ACCESS

Received: Apr 28, 2022 Accepted: Aug 23, 2022 Published online: Sep 21, 2022

Address for Correspondence: Woo Hyun Cho, MD

Division of Pulmonary, Allergy, and Critical Care Medicine, Department of Internal Medicine, Research Institute for Convergence of Biomedical Science and Technology, Pusan National University Yangsan Hospital, 20 Geumo-ro, Beomeo-ri, Mulgeum-eup, Yangsan 50612, Republic of Korea. Email: popeyes0212@hanmail.net

Young Tae Kim, MD

Department of Thoracic and Cardiovascular Surgery, Seoul National University Hospital, Seoul National University College of Medicine, 101 Daehak-ro, Jongno-gu, Seoul 03080, Republic of Korea. Email: ytkim@snu.ac.kr

*Hye Ju Yeo and Dong Kyu Oh equally contributed to this work as first authors.

© 2022 The Korean Academy of Medical Sciences.

This is an Open Access article distributed under the terms of the Creative Commons Attribution Non-Commercial License (https:// creativecommons.org/licenses/by-nc/4.0/) which permits unrestricted non-commercial use, distribution, and reproduction in any medium, provided the original work is properly cited.

ORCID iDs

Hye Ju Yeo 💿 https://orcid.org/0000-0002-8403-5790 Dong Kyu Oh 💿 https://orcid.org/0000-0002-7511-9634

Outcomes of Patients on the Lung Transplantation Waitlist in Korea: A Korean Network for Organ Sharing Data Analysis

Hye Ju Yeo ,^{1,2*} Dong Kyu Oh ,^{3*} Woo Sik Yu ,⁴ Sun Mi Choi ,⁵ Kyeongman Jeon ,⁶ Mihyang Ha ,^{7,8} Jin Gu Lee ,⁹ Woo Hyun Cho ,^{1,2} and Young Tae Kim ,¹⁰

¹Research Institute for Convergence of Biomedical Science and Technology, Pusan National University Yangsan Hospital, Yangsan, Korea

²Division of Allergy, Pulmonary and Critical Care Medicine, Department of Internal Medicine, Pusan National University Yangsan Hospital, Yangsan, Korea

³Department of Pulmonary and Critical Care Medicine, Asan Medical Center, Seoul, Korea ⁴Department of Thoracic and Cardiovascular Surgery, Ajou University School of Medicine, Suwon, Korea ⁵Division of Pulmonary and Critical Care Medicine, Department of Internal Medicine, Seoul National University Hospital, Seoul National University College of Medicine, Seoul, Korea

⁶Division of Pulmonary and Critical Care Medicine, Department of Medicine, Samsung Medical Center, Sungkyunkwan University School of Medicine, Seoul, Korea

⁷Interdisciplinary Program of Genomic Science, Pusan National University, Yangsan, Korea ⁸Department of Nuclear Medicine and Pusan National University Medical Research Institute, Pusan National University Hospital, Busan, Korea

⁹Department of Thoracic and Cardiovascular Surgery, Yonsei University College of Medicine, Seoul, Korea ¹⁰Department of Thoracic and Cardiovascular Surgery, Seoul National University Hospital, Seoul National University College of Medicine, Seoul, Korea

ABSTRACT

Background: The demand for lung transplants continues to increase in Korea, and donor shortages and waitlist mortality are critical issues. This study aimed to evaluate the factors that affect waitlist outcomes from the time of registration for lung transplantation in Korea. Methods: Data were obtained from the Korean Network for Organ Sharing for lung-only registrations between September 7, 2009, and December 31, 2020. Post-registration outcomes were evaluated according to the lung disease category, blood group, and age. Results: Among the 1,671 registered patients, 49.1% had idiopathic pulmonary fibrosis (group C), 37.0% had acute respiratory distress syndrome and other interstitial lung diseases (group D), 7.2% had chronic obstructive pulmonary disease (group A), and 6.6% had primary pulmonary hypertension (group B). Approximately half of the patients (46.1%) were transplanted within 1 year of registration, while 31.8% died without receiving a lung transplant within 1 year of registration. Data from 1,611 patients were used to analyze 1-year postregistration outcomes, which were classified as transplanted (46.1%, n = 743), still awaiting (21.1%, n = 340), removed (0.9%, n = 15), and death on waitlist (31.8%, n = 513). No significant difference was found in the transplantation rate according to the year of registration. However, significant differences occurred between the waitlist mortality rates (P=0.008) and the still awaiting rates (P = 0.009). The chance of transplantation after listing varies depending on the disease category, blood type, age, and urgency status. Waitlist mortality within 1 year was significantly associated with non-group A disease (hazard ratio [HR], 2.76, P < 0.001), age ≥ 65 years (HR, 1.48, *P* < 0.001), and status 0 at registration (HR, 2.10, *P* < 0.001).

Woo Sik Yu 🕩

https://orcid.org/0000-0002-5100-9131 Sun Mi Choi D https://orcid.org/0000-0002-0742-6085 Kyeongman Jeon D https://orcid.org/0000-0002-4822-1772 Mihyang Ha D https://orcid.org/0000-0002-5482-3956 Jin Gu Lee D https://orcid.org/0000-0003-2767-6505 Woo Hyun Cho D https://orcid.org/0000-0002-8299-8008 Young Tae Kim D https://orcid.org/0000-0001-9006-4881

Disclosure

The authors have no potential conflicts of interest to disclose.

Author Contributions

Conceptualization: Cho WH. Data curation: Jeon K. Formal analysis: Yeo HJ, Choi SM, Ha M. Methodology: Oh DK. Validation: Yu WS, Lee JG. Writing - original draft: Yeo HJ. Writing - review & editing: Cho WH, Kim YT. **Conclusion:** Waitlist mortality is still higher in Korea than in other countries. Future revisions to the lung allocation system should take into consideration the high waitlist mortality and donor shortages.

Keywords: Lung Transplant; Waitlist; Mortality; Allocation; Korea

INTRODUCTION

Lung transplantation provides survival and quality of life benefits in a selected subset of patients with end-stage lung disease.¹ In Korea, a total of 686 lung transplants were performed between 2010 and 2019, and the number is increasing annually. In 2019, lung transplants increased by 70.7% compared with those in the previous year.² Furthermore, the number of patients on the waitlist is rapidly rising, with an annual growth rate reaching 15% in 2019.² Unfortunately, a huge mismatch between the demand for lung transplantation and the supply of donors' lungs is arising.³ Therefore, the waitlist mortality rate has increased, with a 7.9% annual rise in 2019.²

In the US, donors' lungs are transplanted first in patients based on the waiting time. Since waitlist mortality steadily increased, the lung allocation score (LAS) system for donor lung allocation was introduced in 2005.⁴ The LAS system was designed to allocate donor lungs according to the medical urgency and possibility of success after transplantation.⁵ The new allocation system induced positive results, such as decreased median wait time and waitlist mortality, and increased transplant rate without adverse effects on post-transplant outcomes.⁶⁻⁸ However, the Korean lung allocation system is based on medical urgency, which is different from the LAS system of the US that considers transplant benefits.⁹ Therefore, status 0 patients on mechanical ventilation (MV) or extracorporeal membrane oxygenation (ECMO) are given the highest priority for transplantation in Korea.¹⁰

In this regard, analyzing and understanding the current status of patients on the lung transplant waitlist is essential to improve the current lung allocation system in Korea. We evaluated the waitlist outcome of patients waiting for lung transplantation and the clinical factors that affect waitlist mortality.

METHODS

The patients comprised all lung-only registrations between September 2009 and December 2020. The survival status and date of death were collected until June 2021 for all patients included in this study. Collected data contained donor, candidate information, such as age, sex, date of registration, diagnosis, ABO blood type, urgency status at registration, death on the waitlist, date of transplantation, urgency status at transplantation, and date of death after transplantation. On the lung recipient registration forms, primary diseases were recorded and categorized into four groups for analysis, which were as follows: group A (chronic obstructive pulmonary disease, bronchiectasis, cystic fibrosis, and lymphangioleiomyomatosis), group B (primary pulmonary hypertension and Eisenmenger syndrome), group C (idiopathic pulmonary fibrosis [IPF], sarcoidosis, asbestosis, and bronchiolitis obliterans syndrome following transplant), and group D (all other lung diseases). Patients were classified as status 0, 1, 2, 3, and 4 according to their medical

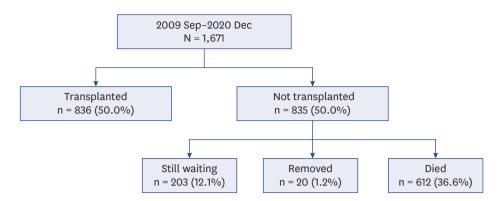


Fig. 1. Patient enrollment. During the study period, 1,671 patients listing for lung transplantation. Of these, 50.0% were transplanted, and 36.6% died while on the waiting list at the time of data extraction.

urgency status, based on a previous study.¹⁰ Patients with a status 0 were defined as those who required MV or ECMO. Patients with status 1 were defined as those having one or more of the following conditions: 1) New York Heart Association (NYHA) IV and PaO₂ < 55 mmHg on arterial blood gas test without oxygen administration; 2) NYHA IV and mean pulmonary arterial pressure > 65 mmHg or mean right atrial pressure > 15 mmHg, and 3) cardiac index < 2 L/min/m². Post-registration outcomes were as follows: transplanted, still awaiting, removed, or died while on the waitlist (**Fig. 1**).

Waitlist mortality within 1 year

Among the 1,671 patients listed for transplantation, 1,611 completed the 1-year follow-up. The study cohort included 1,611 patients. Survival since registration was defined as the time from listing until death. Candidates who were removed from the transplant waitlist for reasons other than death were censored at the time of removal from the waitlist. All factors at the time of listing were considered potential predictors of waitlist mortality, including demographic factors and urgency status.

Time to transplant

The time to transplant was defined as the time from listing to the time of transplant. These data were censored at one of the three time points: the date of removal from the list, death on the list, or date of data extraction, if the patient was still waiting on the list at that time.

Statistical analysis

Data are expressed as the mean \pm standard deviation of the mean or number (%), unless otherwise specified. Student's *t*-test was performed to analyze continuous variables with normal distributions, and the Mann-Whitney *U* test was conducted for non-normal continuous variables. Categorical variables were analyzed using the χ^2 test or Fisher's exact test. Cox proportional hazard regression modeling was used to examine clinical factors that affected waitlist mortality, time to transplant, and 1-year post-transplant mortality. The probability of transplantation for patients on the waitlist was estimated with the K-M method and compared using the generalized Wilcoxon test. A forest plot shows the hazard ratio (HR) and 95% confidence intervals associated with variables considered in the multivariate Cox regression analysis. All statistical analyses were performed using R software, version 3.0.1 (R Foundation, Vienna, Austria; http://www.R-project.org). All tests were two-sided, and *P* values < 0.05 were considered statistically significant.

Ethics statement

Data were obtained from the Korean Network for Organ Sharing. This study was approved by the Institutional Review Board of Pusan National University Yangsan Hospital (approval number: 05-2022-059). The requirement for informed consent from patients was waived because this study was observational research that used anonymized data.

RESULTS

Registrations

The study cohort comprised 1,671 patients who were registered between September 2009 and December 2020 and were categorized as group A (n = 121, 7.2%), group B (n = 111, 6.6%), group C (n = 821, 49.1%), and group D (n = 618, 37.0%, **Table 1**).

Transplants

Overall, 836 (50.0%) of the 1,671 registered patients received transplanted at the time of data extraction. The transplant rate differed across the disease groups (P < 0.001). Specifically, 62% (n = 75) of patients in group A were transplanted, followed by 53.2% (n = 437) in group C, 48.1% (n = 297) in group D, and 24.3% (n = 27) in group B. The distribution of transplants performed at status 0 in each disease group was significantly different (P < 0.001, **Table 2**).

Table 1. Distribution of registrations according to disease group

Status at registration	Disease group			
	A	В	С	D
0	14 (11.6)	24 (21.6)	140 (17.1)	283 (45.8)
1	46 (38.0)	38 (34.2)	357 (43.5)	150 (24.3)
2, 3, 4	61 (50.4)	49 (44.1)	324 (39.5)	185 (29.9)

All data are presented as number (%).

Group A (chronic obstructive pulmonary disease, bronchiectasis, cystic fibrosis, and lymphangioleiomyomatosis), group B (primary pulmonary hypertension and Eisenmenger), group C (idiopathic pulmonary fibrosis, sarcoidosis, asbestosis, and bronchiolitis obliterans syndrome following transplant), and group D (all other lung diseases). Patients with status 0 were defined as those who required mechanical ventilation or extracorporeal membrane oxygenation (highly urgent status). Patients with status 1 (urgent status) were defined as having one or more of the following conditions: 1) NYHA IV and PaO₂ < 55 mmHg on arterial blood gas test measured without oxygen administration, 2) NYHA IV and mean pulmonary arterial pressure > 65 mmHg or mean right atrial pressure > 15 mmHg, and 3) cardiac index < 2 L/min/m².

Table 2. Distribution of transplants by disease group

Variables	Disease group			
	A (n = 121)	B (n = 111)	C (n = 821)	D (n = 618)
Transplant cases	75 (62.0)	27 (24.3)	437 (53.2)	297 (48.1)
Transplantation at SO	25 (33.3)	13 (48.1)	232 (53.1)	199 (67.0)
Transplantation at S1	32 (42.7)	11 (40.7)	183 (41.9)	80 (26.9)

All data are presented as number (%).

Group A (chronic obstructive pulmonary disease, bronchiectasis, cystic fibrosis, and lymphangioleiomyomatosis), group B (primary pulmonary hypertension and Eisenmenger), group C (idiopathic pulmonary fibrosis, sarcoidosis, asbestosis, and bronchiolitis obliterans syndrome following transplant), and group D (all other lung diseases). Patients with status 0 were defined as those who required mechanical ventilation or extracorporeal membrane oxygenation (highly urgent status). Patients with status 1 (urgent status) were defined as having one or more of the following conditions: 1) NYHA IV and PaO₂ < 55 mmHg on arterial blood gas test measured without oxygen administration, 2) NYHA IV and mean pulmonary arterial pressure > 65 mmHg or mean right atrial pressure > 15 mmHg, and 3) cardiac index < 2 L/min/m². NYHA = New York Heart Association.

https://jkms.org

Waitlist outcomes

Data from 1,611 patients were used to analyze 1-year post-registration outcomes, which were classified as transplanted (46.1%, n = 743), still awaiting (21.1%, n = 340), removed (0.9%, n = 15), and death on waitlist (31.8%, n = 513). The cumulative incidence of transplantation and death within 1 year of registration is presented in **Fig. 2**. The annual outcomes according to the year of registration are shown in **Supplementary Fig. 1**. No significant difference was observed in the transplant rate according to the year of registration. However, significant differences were found in the waitlist mortality rates (P = 0.008) and the still awaiting rates (P = 0.009). The rate of transplantation within 1 year of registration in each disease group was significantly different (P < 0.001, **Table 3**). Furthermore, the rate of death within 1 year of registration in each disease group was significantly different (P < 0.001, **Table 3**).

Regarding blood type, patients with blood type AB had a greater chance of transplantation than those with other blood types. The possibility of lung transplantation varied significantly among patients with the various blood groups (**Fig. 3**, χ^2 : 66.45, *P* < 0.001). Patients with blood group O had a longer wait time for transplant than patients with other blood types (*P* < 0.001). They also had the highest waitlist mortality compared to patients with all other blood types (*P* < 0.001, **Table 4**).

Regarding the age group, patients aged < 18 years had the highest waitlist mortality (41.9%, n = 49). They also had a lower chance of receiving a transplant within 1 year of registration than those in other age groups (35%, n = 41, **Supplementary Table 1**).

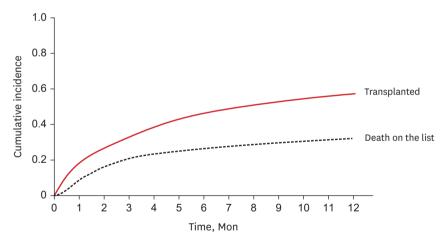


Fig. 2. Cumulative incidence of transplantation and death within 1 year of registration for the overall cohort. The red solid line represents the cumulative incidence of transplantation, and the black dotted line represents the cumulative incidence of death over time.

Table 3. Post-registration	outcomes at 1 year	r according to disease group
----------------------------	--------------------	------------------------------

8	,	9		
Variables	A (n = 117)	B (n = 106)	C (n = 790)	D (n = 598)
Transplanted	58 (49.6)	22 (20.8)	395 (50)	268 (44.8)
Still awaiting	42 (35.9)	43 (40.6)	148 (18.7)	107 (17.9)
Removed	3 (2.6)	1 (0.9)	4 (0.5)	7 (1.2)
Death	14 (12.0)	40 (37.7)	243 (30.8)	216 (36.1)

All data are presented as number (%).

Group A (chronic obstructive pulmonary disease, bronchiectasis, cystic fibrosis, and lymphangioleiomyomatosis), group B (primary pulmonary hypertension and Eisenmenger), group C (idiopathic pulmonary fibrosis, sarcoidosis, asbestosis, and bronchiolitis obliterans syndrome following transplant), and group D (all other lung diseases).

 Table 4. Post-registration outcomes at 1 year according to blood type

Blood group	A (n = 552)	AB (n = 180)	B (n = 420)	O (n = 459)
Transplanted	261 (47.3)	115 (63.9)	205 (48.8)	162 (35.3)
Still waiting	117 (21.2)	21 (11.7)	84 (20)	118 (25.7)
Removed	3 (0.5)	0	7 (1.7)	5 (1.1)
Death	171 (31.0)	44 (24.4)	124 (29.5)	174 (37.9)

All data are presented as number (%).

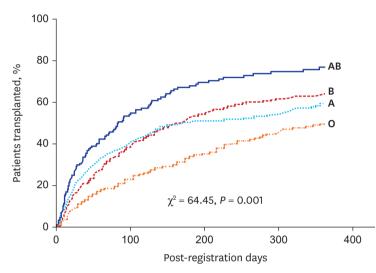


Fig. 3. Cumulative incidence of transplantation by blood group. The possibility of lung transplantation varied significantly among patients with the various blood groups (generalized Wilcoxon test, P < 0.001).

Time to transplant

The clinical factors found to significantly affect the time to transplant are shown in **Fig. 4** and **Supplementary Table 2**. Patients in disease groups B (P < 0.001) and D (P = 0.011) had significantly lower chances of transplantation than those in the other disease groups. Patients aged < 18 years (P = 0.014) and those > 65 years (P = 0.003) had significantly lower chances of transplantation. Patients with statuses 0 and 1 had significantly higher chances of transplantation than those with other urgency statuses (P < 0.001).

Waitlist mortality within 1 year

The variables found to be significantly associated with the time to death are shown in **Fig. 5** and **Supplementary Table 3**. Three factors were found to be significantly associated with waitlist mortality within 1 year of registration; in particular, patients aged > 65 years (HR, 1.48, P < 0.001) and those with status 0 at registration (HR, 2.10, P < 0.001) were more likely to die while on the list. Whereas patients with group A disease (HR, 0.36, P < 0.001) were less likely to die while on the list.

DISCUSSION

This study describes the outcome of the lung transplant waitlist and the factors associated with the allocation and waitlist mortality in Korea. Within 1 year of waitlist registration, approximately half of the patients (46.1%) underwent transplantation, and 31.8% of patients died without receiving a lung transplant. IPF was the most common underlying disease in group C. In group C, half of the patients received a transplant while one-third died on the

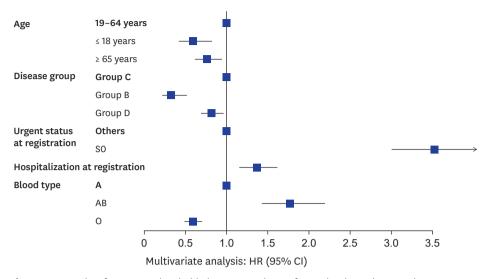
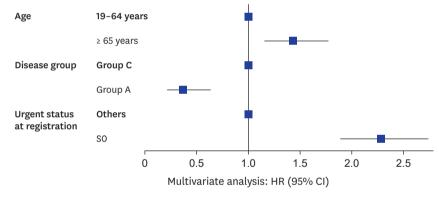
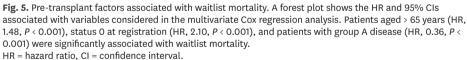


Fig. 4. Pre-transplant factors associated with time to transplant. A forest plot shows the HR and 95% CIs associated with variables considered in the multivariate Cox regression analysis. Patients aged < 18 years (HR, 0.66, P = 0.014), those > 65 years (HR, 0.73, P = 0.003), group B disease (HR, 0.33, P < 0.001), group D disease (HR, 0.81, P = 0.011), S0 at registration (HR, 4.73, P < 0.001), S1 at registration (HR, 2.02, P < 0.001), blood type AB (HR, 1.81, P < 0.001) and blood type O (HR, 0.60, P < 0.001) were significantly associated with time to transplantation.

HR = hazard ratio, CI = confidence interval.





waitlist within 1 year of registration. The waitlist mortality rate in Korea appears to be higher than that in other countries. It was significantly associated with age, disease category, and urgency of registration.

In this study, the outcome of the waitlist in Korea was poor compared with that of the US or UK but similar to that of Japan.¹¹⁻¹³ In the US, 71.7% of patients ultimately received a transplant, and 14.4% of adult patients died or were removed from the waitlist for becoming too sick to undergo a transplant.¹¹ In the UK, 45% of patients received a transplant within 1 year and 17% died while on the waitlist within 1 year.¹² However, in Japan, 37% of patients received a transplant while 36.1% died on the list; this is comparable to our data.¹³ There are potential reasons for these inter-country differences. First, the donor pool varies with

cultural background and laws regarding organ donation. In far East Asia, people are reluctant to donate their organs because of the cultural and ethical background of Confucianism.¹⁴ In addition, Korea has a high percentage of marginal donors and a relatively low utilization rate.³ Second, the efficiency of the organ allocation system could be one of the reasons for the poor outcome of the waitlist.¹⁵ Third, differences may exist depending on the time of recipient registration.¹⁶

In 2005, the US developed a revised system for lung allocation, moving from a time-based system to one that combined medical urgency and transplant benefits to reduce waitlist mortality.⁴ The LAS system reduces the wait time to transplant, increases transplantation opportunities, and reduces waitlist mortality without compromising post-transplant outcomes.^{5,17} In the UK, prior to 2017, donor lung allocation to patients on the lung transplant waitlist was at the discretion of the transplant center where they were listed based on clinical assessment. With the recent introduction of a super-urgent lung allocation scheme and the urgent lung allocation scheme in the UK, patients at high risk of death without a lung transplant are prioritized at the national level.¹⁸ In Japan, lung allocation was previously dependent on waiting time; however, it has recently been changed to an urgencybased system owing to an increase in waitlist mortality.¹³ In the previous wait-time-based system, the waiting time was extremely long, and patients with fibrosis had greater mortality rates. In Korea, the current system selects recipients based on urgency, but the waitlist mortality is still greater than that in other countries. This may be owing to high registration rates at the highly urgent status, such as MV or ECMO (27.5%) compared to those of other countries (US < 10%) and donor shortage.9,19

In urgency-based systems, transplants of patients with status 0 are prioritized, and the proportion of highly urgent recipients is likely to grow.¹⁰ In Korea, half of the patients on the waitlist have IPF or other interstitial lung diseases; they are at risk of rapid deterioration or are highly urgent.^{20,21} Another potential reason is that the Korean Society of Lung Transplantation is still in the learning phase.^{22,23} Lack of awareness among patients and/ or their physicians about lung transplantation may delay referral to transplant centers. The general population need to be educated regarding lung transplantation and specialists dealing with respiratory diseases and medicine. Modifying the allocation system will help reduce waitlist mortality and provide equal opportunities for transplants.

In this study, patients aged < 18 years were less likely to undergo transplantation. In particular, they were more likely to die within 1 year of transplantation than other patients. This is consistent with observations made in the US. The current US system is unfavorable to children; therefore, this cohort has higher waitlist mortality compared with their older counterparts.¹¹ Despite the advent of novel surgical techniques to transplant larger organs into smaller thoracic cavities, pediatric patients are still affected by size restrictions, and some pediatric patients are limited to pediatric organ donors.¹⁵ Therefore, a more efficient allocation system should be set up to ensure maximum transplantation opportunities for pediatric patients.

The number of lung transplant candidates in Korea has been increasing annually. The rapid transition from the early to mature period of the national lung transplant program raises many issues around the priority of the waitlist. To mitigate related issues, the current status of lung transplant allocation and the performance of existing waitlist systems should be regularly investigated. This study showed that the Korean allocation system has some

characteristics of high waitlist mortality in specific disease groups, blood types, and pediatric groups. None of these issues will be resolved with the revision of the allocation system because the causes are multifactorial and mostly due to donor shortages. However, regular follow-up of the performance of the allocation system, including waitlist and post-transplant outcomes, is required to improve the national lung transplant program. This will provide meaningful data for initiating and activating behavior for quality improvement of the national allocation system.

SUPPLEMENTARY MATERIALS

Supplementary Table 1

Wait-list outcomes at 1 year according to age group

Click here to view

Supplementary Table 2

Clinical factors for transplantation within 1 year from listing

Click here to view

Supplementary Table 3

Clinical factors for waiting list mortality within 1 year from listing

Click here to view

Supplementary Fig. 1

Annual waitlist outcomes according to the year of registration. No significant difference was observed in the transplant rate according to the year of registration. However, significant differences were found in the waitlist mortality rates (P = 0.008) and the still awaiting rates (P = 0.009).

Click here to view

REFERENCES

- 1. Lee JG, Park MS, Jeong SJ, Kim SY, Na S, Kim J, et al. Critical care before lung transplantation. *Acute Crit Care* 2018;33(4):197-205.
 - PUBMED | CROSSREF
- 2. Korean Network for Organ Sharing. Annual report of the transplant 2019. https://www.konos.go.kr/ board/boardListPage.do?page=sub4_2_1&boardId=30. Updated 2020. Accessed February 2022.
- Yeo HJ, Yoon SH, Lee SE, Jeon D, Kim YS, Cho WH, et al. Current status and future of lung donation in Korea. J Korean Med Sci 2017;32(12):1953-8.
 PUBMED | CROSSREF
- Egan TM, Murray S, Bustami RT, Shearon TH, McCullough KP, Edwards LB, et al. Development of the new lung allocation system in the United States. *Am J Transplant* 2006;6(5 Pt 2):1212-27.
 PUBMED | CROSSREF
- Yeung JC, Keshavjee S. Overview of clinical lung transplantation. *Cold Spring Harb Perspect Med* 2014;4(1):a015628.
 PUBMED | CROSSREF

- Kotloff RM, Thabut G. Lung transplantation. Am J Respir Crit Care Med 2011;184(2):159-71.
 PUBMED | CROSSREF
- Ladin K, Hanto DW. Rationing lung transplants--procedural fairness in allocation and appeals. N Engl J Med 2013;369(7):599-601.
 PUBMED | CROSSREF
- 8. Benvenuto LJ, Arcasoy SM. The new allocation era and policy. *J Thorac Dis* 2021;13(11):6504-13. PUBMED | CROSSREF
- Yu WS, Kim SY, Kim YT, Lee HJ, Park S, Choi SM, et al. Characteristics of lung allocation and outcomes of lung transplant according to the Korean urgency status. *Yonsei Med J* 2019;60(10):992-7.
 PUBMED | CROSSREF
- Yeo HJ, Kim DH, Kim YS, Jeon D, Cho WH. Performance changes following the revision of organ allocation system of lung transplant: analysis of Korean Network for Organ Sharing data. J Korean Med Sci 2021;36(12):e79.

PUBMED | CROSSREF

PUBMED | CROSSREE

- Keeshan BC, Rossano JW, Beck N, Hammond R, Kreindler J, Spray TL, et al. Lung transplant waitlist mortality: height as a predictor of poor outcomes. *Pediatr Transplant* 2015;19(3):294-300.
 PUBMED | CROSSREF
- Kourliouros A, Hogg R, Mehew J, Al-Aloul M, Carby M, Lordan JL, et al. Patient outcomes from time of listing for lung transplantation in the UK: are there disease-specific differences? *Thorax* 2019;74(1):60-8.
 PUBMED | CROSSREF
- Hirama T, Akiba M, Watanabe T, Watanabe Y, Notsuda H, Oishi H, et al. Waiting time and mortality rate on lung transplant candidates in Japan: a single-center retrospective cohort study. *BMC Pulm Med* 2021;21(1):390.
 PUBMED | CROSSREF
- 14. Nie JB, Jones DG. Confucianism and organ donation: moral duties from xiao (filial piety) to ren (humaneness). *Med Health Care Philos* 2019;22(4):583-91.
- 15. Antoine C. Organ allocation system: between efficiency and equity. *Rev Prat* 2007;57(3):262-8. PUBMED
- Ainge-Allen HW, Glanville AR. Timing it right: the challenge of recipient selection for lung transplantation. *Ann Transl Med* 2020;8(6):408.
 PUBMED | CROSSREF
- Christie JD, Edwards LB, Kucheryavaya AY, Aurora P, Dobbels F, Kirk R, et al. The registry of the International Society for Heart and Lung Transplantation: twenty-seventh official adult lung and heartlung transplant report--2010. *J Heart Lung Transplant* 2010;29(10):1104-18.
 PUBMED | CROSSREF
- 18. Cardiothoracic Advisory Group (CTAG) on behalf of NHSBT. Donor lung distribution and allocation. http://odt.nhs.uk/pdf/lung_allocation_policy.pdf. Updated 2017. Accessed February 24, 2022.
- Valapour M, Lehr CJ, Skeans MA, Smith JM, Miller E, Goff R, et al. OPTN/SRTR 2019 annual data report: lung. Am J Transplant 2021;21 Suppl 2:441-520.
 PUBMED | CROSSREF
- Lee SH, Yeo Y, Kim TH, Lee HL, Lee JH, Park YB, et al. Korean guidelines for diagnosis and management of interstitial lung diseases: part 2. idiopathic pulmonary fibrosis. *Tuberc Respir Dis* 2019;82(2):102-17.
 PUBMED | CROSSREF
- Jegal Y, Park JS, Kim SY, Yoo H, Jeong SH, Song JW, et al. Clinical features, diagnosis, management, and outcomes of idiopathic pulmonary fibrosis in Korea: analysis of the Korea IPF Cohort (KICO) registry. *Tuberc Respir Dis* 2022;85(2):185-94.
 PUBMED | CROSSREF
- Rhee CK. It is time to consider human leukocyte antigen compatibility in lung transplantation. *J Korean Med Sci* 2022;37(22):e187.
 PUBMED | CROSSREF
- Kim HE, Yang YH, Paik HC, Jeong SJ, Kim SY, Park MS, et al. The assessment and outcomes of crossmatching in lung transplantation in Korean patients. *J Korean Med Sci* 2022;37(22):e177.
 PUBMED | CROSSREF